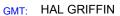


## MONTHLY MEMBERSHIP PROGRESS REPORT

## District 2 E2

Results as of: 7/31/2016

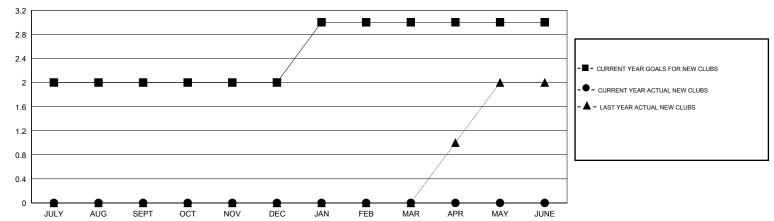


## **LOCATION TEXAS**

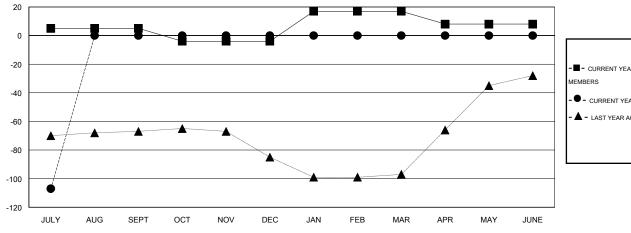
 $\mathsf{GMT}\;\mathsf{CA}\;1$ 

| Clubs                 |                  |           |                  |                  | Members               |                    |                                     |                    |                  |
|-----------------------|------------------|-----------|------------------|------------------|-----------------------|--------------------|-------------------------------------|--------------------|------------------|
| RESULTS FOR 2016-2017 |                  |           |                  |                  | RESULTS FOR 2016-2017 |                    |                                     |                    |                  |
| QUARTER               | NEW CLUB<br>GOAL | NEW CLUBS | DROPPED<br>CLUBS | NET<br>GAIN/LOSS | QUARTER               | NEW MEMBER<br>GOAL | CHARTER AND<br>NEW MEMBERS<br>ADDED | DROPPED<br>MEMBERS | NET<br>GAIN/LOSS |
| JULY/AUG/SEPT         | 2                | 0         | 1                | -1               | JULY/AUG/SEPT         | 5                  | 30                                  | 137                | -107             |
| OCT/NOV/DEC           | 0                | 0         | 0                | 0                | OCT/NOV/DEC           | -9                 | 0                                   | 0                  | 0                |
| JAN/FEB/MAR           | 1                | 0         | 0                | 0                | JAN/FEB/MAR           | 21                 | 0                                   | 0                  | 0                |
| APR/MAY/JUNE          | 0                | 0         | 0                | 0                | APR/MAY/JUNE          | -9                 | 0                                   | 0                  | 0                |

## GOALS AND ACTUAL NEW CLUBS CUMULATIVE







| -■-  | CURRENT YEAR GOALS FOR NEW |
|------|----------------------------|
| MEMA | EDG                        |

CURRENT YEAR ACTUAL MEMBERS

- LAST YEAR ACTUAL MEMBERS

| DROPPED CLUBS: 1 |     |
|------------------|-----|
| DROPPED MEMBERS  |     |
| DECEASED         | 8   |
| CLUB CANCELLED   | 0   |
| OTHER            | 128 |
| TOTAL            | 136 |

| 19 CLUBS OF 73 ADDED 1 OR MORE<br>NEW MEMBERS | GENDER DISTRIBU  MALE  FEMALE | 1,402 (64.94%)<br>757 (35.06%) |     |
|---|-------------------------------|--------------------------------|-----|
| CLICK HERE FOR HEALTH                         | FAMILY UNIT MEMBERS           |                                | 369 |

HEAD OF HOUSEHOLD

NON-HEAD OF HOUSEHOLD

183

186